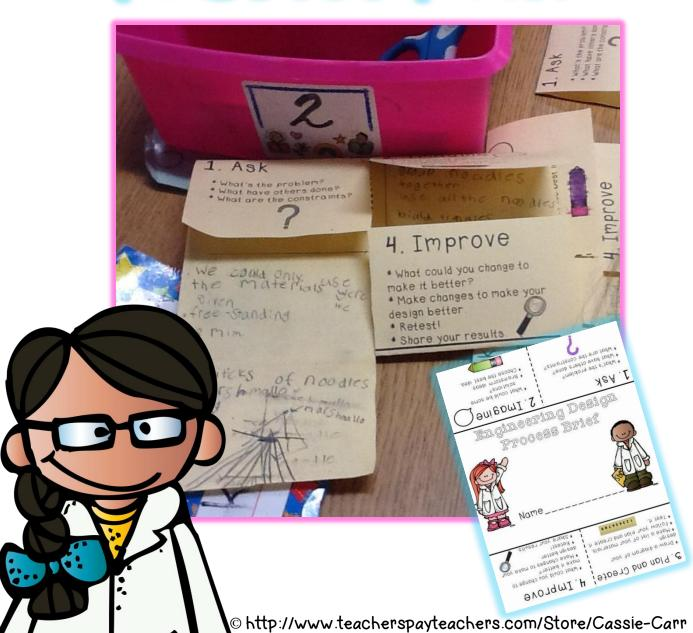
{Freebie!} Engineering Design Process Brief



3. Plan and Create!


- * Draw a diagram of your design.
- * Make a list of your materials.
- * Follow your plan and create it.
- * Test it.

1 2 3 4 5 6 7 8 9

4. Improve

- * What could you change to make it better?
- * Make changes to make your design better.
- * Retest!
- * Share your results.





Figural Balourd Thocess Buids Telign

1. Ask

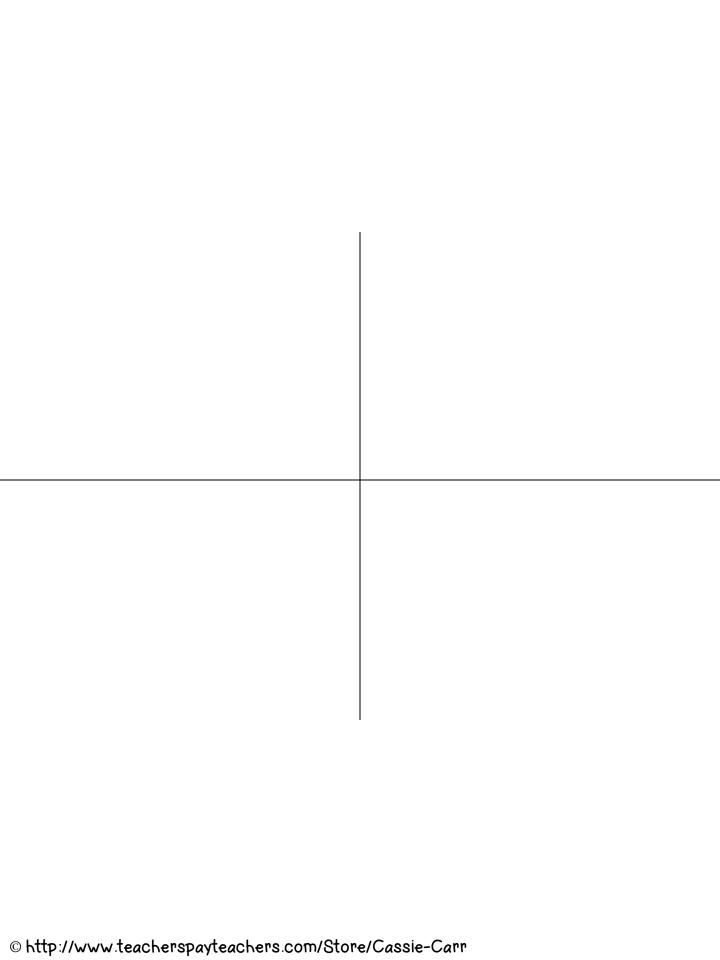
- * What's the problem?
- * What have others done?
- * What are the constraints?



¿ 2. Imagine

- * What could be some solutions?
- * Brainstorm ideas.
- * Choose the best idea.





credits

Fonts:

~Christina Bainbridge

http://www.bainbridgeclass.blogspot.com

~A Cupcake for the Teacher





http://acupcakefortheteacher.blogspot.com/

Clipart:

~Melonheadz

http://www.teacherspayteachers.com/Store/Melonheadz

Thanks for your download!

Please leave feedback!

"Cassie

© http://www.teacherspayteachers.com/Store/